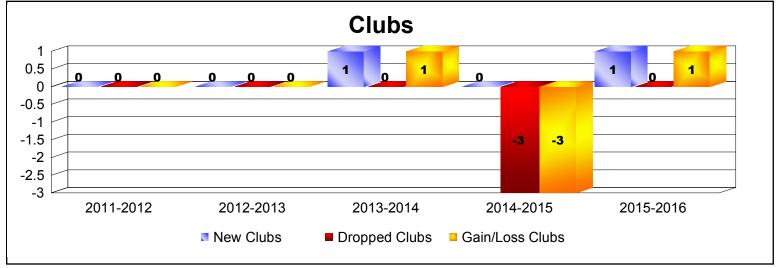
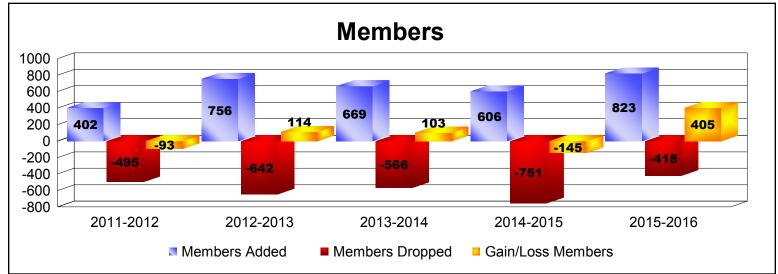
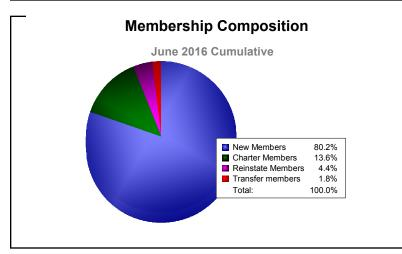
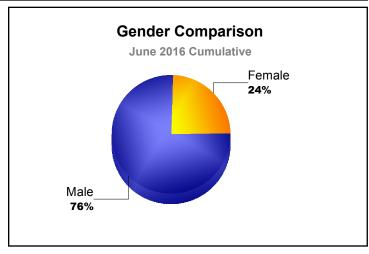
District 300C1 As of June 2016 Cumulative

Year	New Clubs	Dropped Clubs	Gain/ Loss Clubs	New Members	Charter Members	Reinstate Members	Transfer Members	Total Member Added	Total Members Dropped	Gain/ Loss Members
2011-2012	0	0	0	343	0	51	8	402	-495	-93
2012-2013	0	0	0	679	1	61	15	756	-642	114
2013-2014	1	0	1	551	38	64	16	669	-566	103
2014-2015	0	-3	-3	531	7	57	11	606	-751	-145
2015-2016	1	0	1	660	112	36	15	823	-418	405
Average	0	-1	0	553	32	54	13	651	-574	77









MBR0065 Page 1 of 1 9/15/2016 10:43:10AM